TRADE MAINSTREAMING

Trade is **partly** mainstreamed in the national development plan and also addressed in **various sectoral strategies**.

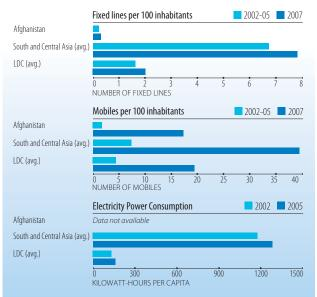
Afghanistan participates in the EIF, but does not have a DTIS yet.

TRADE POLICY INDICATORS



TRADE PROGRAMME INDICATORS

PRIORITY 1: NETWORK INFRASTRUCTURE¹³

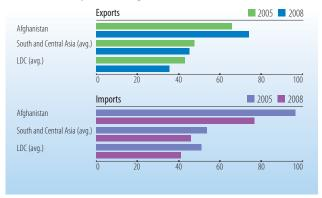


PRIORITY 2: TRADE POLICY ANALYSIS, NEGOTIATION AND IMPLEMENTATION¹⁴



PRIORITY 3: TRADE FACILITATION¹⁵

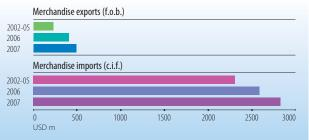
Number of days for trading across borders




TRADE PERFORMANCE

TOTAL VALUE¹⁶

Merchandise exports (f.o.b.) and imports (c.i.f.)



Commercial services exports and imports



MAIN TRADING PARTNERS¹⁷

Exports by main destination (% share of total)

2005	2006	2007
Data not available	-	-
-	-	-
_	_	_

Imports by main origin (% share of total)

2005	2006	2007
Data not available	-	-
-	-	-
_	-	_

TRADE COMPOSITION¹⁶

Share of main commodity group exports and imports



Share of principal commercial services items exports and imports

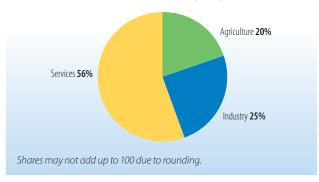


AIDFORTRADE AT A GLANCE 2009


BASIC INDICATORS

Population (thousands, 2007) ¹		3 181
GDP (USD m, current 2007) ¹		10 569
GDP real growth rate (annual %, 2007) ²		
GDP per capita, PPP (current international dollars, 2007) ² 6 385		6 385
Income group ³	Lower middle incor	me country (LMIC)
Poverty (% living below USD 1.25/day, 2005) ⁴		<2
Income share held by highest 20% (%, 2004) ²		39.5
Women employed in non-agricultural sector (%, 2003) ⁵ 33		
Human development index (2006) ⁶		69 / 179
Aid dependency (ODA/GNI, 2006) ⁷		3.4

GDP - COMPOSITION BY SECTOR (2007)⁸



BUDGET (2004)9



SOURCES:

- 1 WTO Trade Profiles 2008
- 2 World Bank WDI
- 3 DAC List of ODA Recipients 2007
- 4 Poverty data supplement to WDI 2008
- 5 ILO Statistics Division
- 6 UNDP HDR (2007/2008)
- 7 World Bank World Development Indicators 2009 publication
- 8 United Nations Statistics Division
- 9 IMF's Government Finance Statistics Yearbook 2007 and data files
- 10 OECD CRS database
- 11 Questionnaire responses
- 12 World Bank OTRI Indices
- 13 Fixed lines and mobiles: ITU ICT Statistics Database) Electricity power consumption: WB-WDI
- 14 ITC
- 15 ITC Trade Competitiveness Map
- 16 WTO online statistics database
- 17 UN Comtrade database

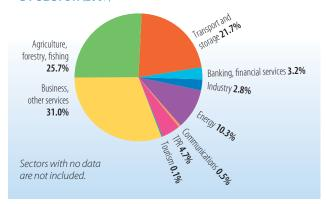
AID FLOWS

FLOWS (USD m, 2006 constant)

Aid for Trade	Commitm 2002-05 avg.	nents 2007	Disbursement s 2007
Trade policy & regulations	2.6	1.1	1.3
Economic infrastructure	85.2	7.7	24.6
Building productive capacity	31.7	14.8	17.1
Of which: Trade development marker	_	7.2	9.4
Trade-related adjustment	_	-	-
Total AFT*	119.5	23.6	42.9
15T (UCD)	00.0		40.5
AFT per capita (USD)	38.2	7.4	13.5

^{*}Breakdown data may not add up to total due to rounding.

BY SECTOR (2007)



SHARE IN ODA

Share of AFT in sector allocable ODA compared to regional and income group averages (2006-07 avg.)



TOP DONORS (USD m, 2006 constant)

Commitments 2006-07 (avg.) Italy 73.6 United States 7.1 Top donors' share EC 6.7 in total AFT Germany 6.0 5.0 Spain Greece 4.9 Disbursements 2006-07 (avg.) Germany 11.1 **United States** 10.8 Top donors' share 10.6 Korea in total AFT 91.3% Greece 5.0 F(4.4 Switzerland 2.3



From:

Aid for Trade at a Glance 2009 Maintaining Momentum

Access the complete publication at:

https://doi.org/10.1787/9789264069022-en

Please cite this chapter as:

OECD/World Trade Organization (2009), "Afghanistan", in *Aid for Trade at a Glance 2009: Maintaining Momentum*, World Trade Organization, Geneva/OECD Publishing, Paris.

DOI: https://doi.org/10.1787/9789264069022-15-en

This work is published under the responsibility of the Secretary-General of the OECD. The opinions expressed and arguments employed herein do not necessarily reflect the official views of OECD member countries.

This document and any map included herein are without prejudice to the status of or sovereignty over any territory, to the delimitation of international frontiers and boundaries and to the name of any territory, city or area.

You can copy, download or print OECD content for your own use, and you can include excerpts from OECD publications, databases and multimedia products in your own documents, presentations, blogs, websites and teaching materials, provided that suitable acknowledgment of OECD as source and copyright owner is given. All requests for public or commercial use and translation rights should be submitted to rights@oecd.org. Requests for permission to photocopy portions of this material for public or commercial use shall be addressed directly to the Copyright Clearance Center (CCC) at info@copyright.com or the Centre français d'exploitation du droit de copie (CFC) at contact@cfcopies.com.

